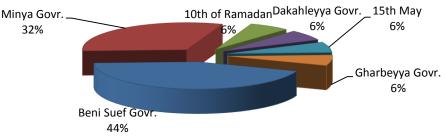
## QIZ Company Statistics - 16 Companies Approved in Dec 3rd, 2012

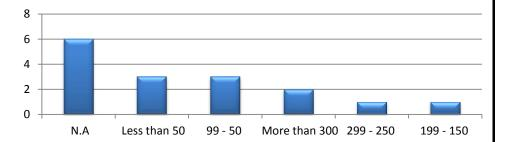
Distribution of listed companies by location

Location	Freq
10th of Ramadan	1
Minya Govr.	5
Beni Suef Govr.	7
Dakahleyya Govr.	1
15th May	1
Gharbeyya Govr.	1
Grand Total	16



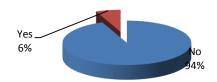
Distribution of listed companies by labor (total no. of workers)

Worker.Category	Freq
N.A	6
Less than 50	3
50 - 99	3
More than 300	2
250 - 299	1
150 - 199	1
<b>Grand Total</b>	16



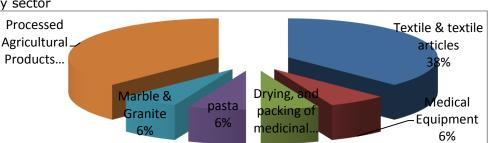
Distribution of listed companies by export situation

export situation	Freq.
No	15
Yes	1
Grand Total	16



Distribution of listed companies by sector

Sector1	Freq.
Textile & textile articles	6
Medical Equipment	1
Drying, and packing of m	1
Marble & Granite	1
pasta	1
Processed Agricultural Pro	6
Grand Total	16



<u>Distribution of listed companies</u> by capital (EGP)

